

1H FY2023 Financial Results (presentation material)

November 9, 2023 CMK CORPORATION



1. Consolidated financial results for 1H FY2023

2. Consolidated financial forecast for FY2023

3. Supplementary information



1. Consolidated financial results for 1H FY2023

1 Key points of 1H FY2023 Financial results



(Billions of yen)



- Net sales increased, driven by sales of Powertrain/Driving control and Safety
- Although our orders recovered moderately, operating income decreased due to low operation rate of factories, etc.

Consolidated financial results for 1H FY2023

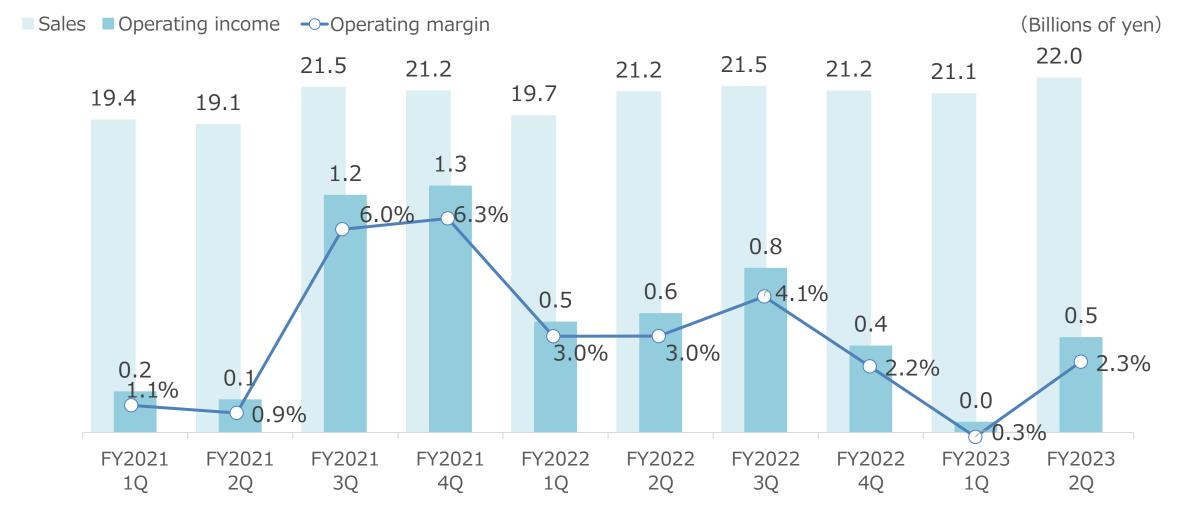
2 Consolidated financial Results



(Billions of yen)	1H FY2022 (Results)	1H FY2023 (Results)	YoY Change	YoY %
Net sales	40.9	43.2	+2.2	+5%
Operating income Operating margin	1.2 3.0%	0.5 1.3%	-0.6 -1.7%	-54%
Ordinary income	1.5	1.6	+0.1	+8%
Profit attributable to owners of parent	1.0	0.7	-0.3	-29%
Exchange rate (USD/JPY)	124.54	136.54	+12.00	+10%

③Changes in quarterly sales, operating income and operating margin



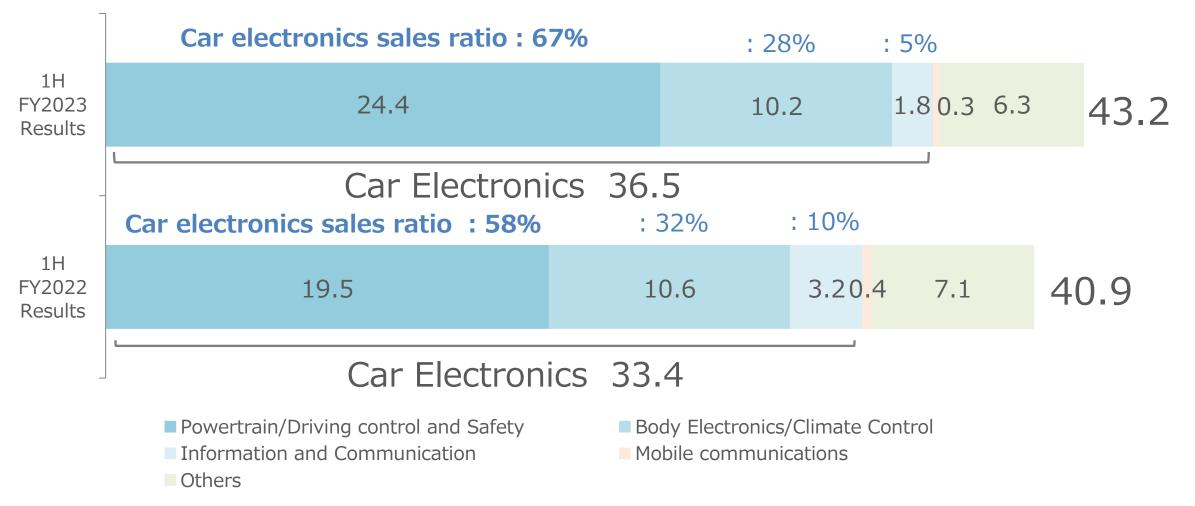


 Lower automobile production due to semiconductor shortages and supply chain disruptions, as well as lower operation rate of factories due to inventory adjustments, bottomed out in the first quarter FY2023.

4 Sales by product



(Billions of yen)




Sales of Powertrain/Driving control and Safety increased 25% compared with the 1H FY2022.

⑤ Analysis of changes in operating income



(Billions of yen)



1H FY2022 Operating income (Results) Due to increased/Decreased sales

(Including the negative impact of the decline in operation)

Improved productivity

Exchange rate fluctuation

sales prices, procurement cost and others 1H FY2023 Operating income (Results)



2. Consolidated financial forecast for FY2023

Consolidated financial forecast for FY2023

1 Consolidated financial Results and Forecast



(Billions of yen)	1H FY2023 Results	2H FY2023 Forecast	FY2023 Forecast	<pre><reference> FY 2023 Initial forecast</reference></pre>
Net sales	43.2	43.7	87.0	85.0
Operating income	0.5	2.4	3.0	2.7
Operating margin	1.3%	5.5%	3.4%	3.2%
Ordinary income	1.6	1.5	3.2	2.5
Profit attributable to owners of parent	0.7	1.2	2.0	1.9
Exchange rate (USD/JPY)	136.54	135.00	135.00	135.00



1) Sales by product



	(Billions of yen)	1H FY2022 (Results)	1H FY2023 (Results)	YoY Change	YoY %	FY2023 (Forecast)
	Car Electronics	33.4	36.5	+3.1	+9%	75.0
u V	Powertrain/Driving control and Safety	19.5	24.4	+4.9	+25%	51.5
Breakdown	Body Electronics/Climate Control	10.6	10.2	-0.4	-4%	21.0
	Information and Communication	3.2	1.8	-1.3	-42%	2.5
	Mobile communications	0.4	0.3	-0.0	-12%	0.8
	Others	7.1	6.3	-0.8	-12%	11.2
	Total	40.9	43.2	+2.2	+5%	87.0

2 Sales by type of PCBs



(Billions of yen)	1H FY2022 (Results)	1H FY2023 (Results)	YoY Change	YoY %	FY2023 (Forecast)
HDI PCBs	9.9	11.7	+1.7	+18%	26.0
Multilayered PCBs	23.2	24.1	+0.8	+4%	47.6
Double-sided PCBs	5.0	5.1	+0.0	+2%	8.8
Others	2.8	2.3	-0.4	-18%	4.6
Total	40.9	43.2	+2.2	+5%	87.0

3 Financial results by region



(Billions of yen)		1H FY2022 (Results)	1H FY2023 (Results)	YoY Change	YoY %	FY2023 (Forecast)
lanan	Sales	23.5	27.8	+4.2	+18%	55.0
Japan	Operating income	0.3	0.3	-0.0	-0%	1.2
Claire	Sales	16.7	15.6	-1.1	-7%	32.0
China	Operating income	0.7	0.7	-0.0	-6%	1.6
Courthoast Asia	Sales	14.4	13.5	-0.8	-6%	30.0
Southeast Asia	Operating income	0.8	-0.2	-1.0	-125%	0.9
Europe &	Sales	1.9	2.2	+0.2	+15%	4.3
North America	Operating income	0.0	0.1	+0.0	+91%	0.3
Adjustment	Sales	▲ 15.6	▲ 16.0	-0.3	-	▲ 34.3
Adjustment	Operating income	▲0.7	▲0.4	+0.3	-	▲1.0
Concolidated	Sales	40.9	43.2	+2.2	+5%	87.0
Consolidated	Operating income	1.2	0.5	-0.6	-54%	3.0 14

4 Capital investment



(Billions of yen)	1H FY2022 (Results)	1H FY2023 (Results)	YoY Change	FY2023 (Forecast)
Japan	0.9	0.8	-0.1	2.0
Overseas	1.5	4.5	+2.9	5.6
Consolidated	2.5	5.3	+2.8	7.6
Depreciation cost	2.3	2.5	+0.2	5.0



Future-related information and descriptions in this material are just forward-looking statements and not guarantees for future achievements (Amounts are rounded, and % is rounded to one decimal place.)

